# **RF Single Color Remote Controller**

09.28335.04331

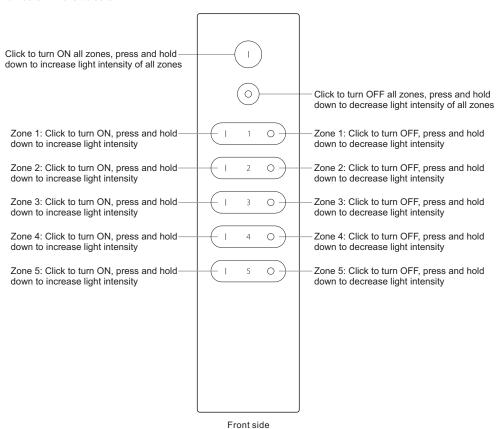






Important: Read All Instructions Prior to Installation

## **Function introduction**



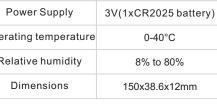


Note:Before the first use, please remove the protective film on the battery.


#### Back side

## **Product Data**

RF signal
869.5/916.5/434MHz
3V(1xCR2025 battery)
0-40°C
8% to 80%
150x38.6x12mm



- · Control 5 zones of receivers separately
- Single color controller
- · Compatible with all universal series RF receivers
- 1 receiver can be paired by max 8 different remote controls.
- Waterproof grade: IP20



Magnetic Bracket

RF remote

# Safety & Warnings

- This device contains a button lithium battery that shall be stored and disposed properly.
- DO NOT expose the device to moisture.

#### Operation

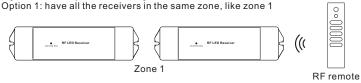
#### 1. Pair with RF receivers:

Turn on RF remote Click "Learning Key" on RF of any zone Click I or O button LED lights connected with the receiver, or re-power on the

# 2. How to delete the pairing:

Press and hold down "Learning Key" on the receiver for over 3 seconds until connected LED lights flicker twice, which means the pairing is deleted successfully.





Option 2: have each receiver in a different zone, like zone 1, 2, 3 or 4

